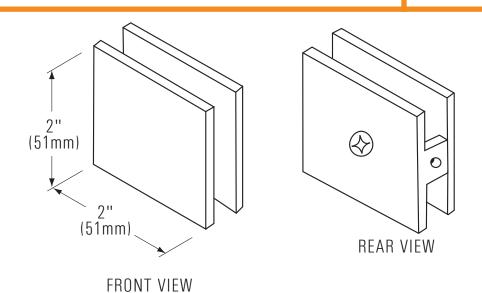


HEAVY DUTY GLASS CLAMPS

Fixed Panel Square U-Clamp

http://www.allglassparts.com



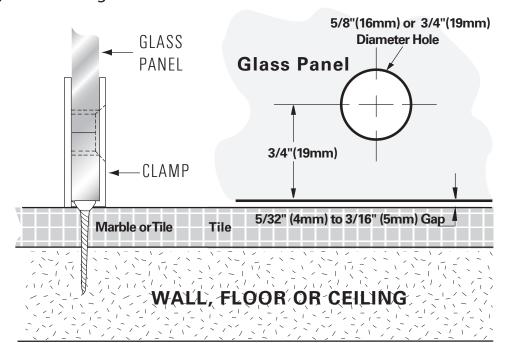
IMPORTANT: Project measurements from the edge of the glass.

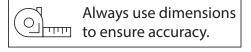
SPECIFICATIONS:

Material: Solid Brass

Glass Thickness Range: 3/8" (10mm) to 1/2" (12mm)
Hole Size Required: 5/8" (16mm) or 3/4" (19mm)
Includes: Mounting screws and gaskets

Template
TYPICAL INSTALLATION





*NOTE: Do not exceed either maximum weight or width when choosing proper quantity of hinges.